Oregon State UNIVERSITY Graduation Summary 2016-2017



Office of Institutional Research • No. 29, September 2017 • http://institutionalresearch.oregonstate.edu/retentiondegreegraduation-reports Statistics on OSU degrees and certificates earned in Summer, Fall, Winter, or Spring.

Degrees Conferred by Degree Type

Doctor of Flammacy B3 92 76 Doctor of Pharmacy 211 206 51 561 51 Doctor of Veterinary Medicine 57 50 51 51 Master of Ats 11 206 51 361 11 Master of Ats 11 206 13 25 38 14 14 Master of Ats 124 31 32 27 37 Master of Ats 16 8 Master of Ats 16 8 Master of Ats 13 22 44 35 Master of Education 32 24 35 Master of Fueld Reset Ats 51 33 Master of Fueld Reset Ats 21 Master of Fueld Reset Ats 21 Master of Fueld Reset Ats 23 39 Mast	-	2014-2015	2015-2016	2016-2017
Doctor of Pharmacy 83 92 76 Doctor of Veterinary Medicine 57 59 61 Master of Apriculture 4 5 1 Master of Aris in Interdisciplinary Studies 20 13 24 Master of Aris in Interdisciplinary Studies 20 13 24 Master of Dusiness Administration 81 81 14 Master of Dusiness Administration 32 24 35 Master of Courseling - - 22 Master of Courseling 91 13 138 Master of Frames Administration 32 24 35 Master of Frame Ats 13 25 21 Master of Frame Ats 13 25 21 Master of Frame Ats 13 24 20 Master of FrameAts <t< td=""><td>Doctor of Education</td><td>-</td><td>4</td><td>2</td></t<>	Doctor of Education	-	4	2
Doctor of Veterinary Medicine 57 59 51 Master of Aris 1 3011 400 Master of Aris interdisciplinary Studies 20 13 22 Master of Aris interdisciplinary Studies 20 13 24 Master of Business Administration 81 81 114 Master of Business Administration and Accountancy 6 16 8 Master of Counseling - - 22 Master of Forestry 6 5 3 Master of Forestry 6 5 3 Master of Forestry 6 5 3 Master of Public Policy 34 24 32 Master of Public Policy 34 24 32 Master of Public Policy 34 24 30 Master of Public Policy 34 24 20 Master of Public Policy 34 412 453 Master of Public Policy 34 24 20 Master of Advis Coreces 2 -<		83		
351 361 400 Master of Aris 32 27 37 Master of Aris 11 32 27 37 Master of Aris 20 13 25 Master of Aris Teaching 34 92 49 Master of Eucacion 81 81 10 Master of Eucacion 32 24 35 Master of Eucacion 32 24 35 Master of Fine Aris 13 25 21 Master of Fine Aris 13 25 21 Master of Public Health 59 53 39 Master of Public Policy 34 24 20 Master of Public Policy 34 24 20 Master of Science 431 112 453 Professional Science Master 5 2 2 College of Education 11 14 12 2 College of Light, Ocean, and Atmospheric Sciences 1 2 2 College of Agr		211	206	271
Master of Agriculture 4 5 1 Master of Arts 32 27 37 Master of Arts 1hardscriptionary Studies 20 13 25 Master of Business Administration 81 81 16 8 Master of Business Administration and Accountancy 6 6 8 Master of Courseling - - 22 Master of Fine Arts 13 25 21 Master of Fine Arts 13 25 3 Master of Forestry 6 5 3 Master of Forestry 6 5 3 Master of Public Policy 34 24 20 Master of Arus 5 35 33 College of Caruchurus Sciences 1 1 <td>Doctor of Veterinary Medicine</td> <td></td> <td></td> <td></td>	Doctor of Veterinary Medicine			
Master of Aris 32 27 37 Master of Aris Teaching 34 92 43 Master of Aris Teaching 34 92 49 Master of Business Administration 81 81 16 Master of Courseling - - 22 43 Master of Engineering 91 138 138 Master of Forestry 6 5 3 Master of Forestry 6 5 3 Master of Forestry 6 5 3 Master of Public Policy 34 24 20 Master of Artis 5 2 2 - College of Suiness 8 6 - - College of Suiness 2 2 2 - College of Agricultral Sciences 1 1		351	301	400
Master of Arts in Interdisciplinary Studies 20 13 25 Master of Arts in Interdisciplinary Studies 20 13 25 Master of Arts in Interdisciplinary Studies 81 81 104 Master of Business Administration and Accountancy 6 16 32 Master of Education 32 24 35 Master of Fine Arts 13 25 21 Master of Fine Arts 13 25 21 Master of Public Reath 59 53 39 Master of Public Reath 59 53 39 Master of Public Reath 59 53 39 Master of Arts 6 - - Master of Asice Care 431 412 453 Professional Science Master 571 942 391 Bachelor of Aris 2 - - - College of Agricultural Sciences 1 - - - College of Agricultural Sciences 12 2 - - <td></td> <td></td> <td></td> <td></td>				
Master of Arts Teaching 34 92 49 Master of Business Administration 81 81 104 Master of Sucation 32 24 35 Master of Engineering 91 138 138 Master of Forestry 6 5 3 Master of Public Health 59 5 3 Master of Science 41 14 2 40 Master of Artis 8 6 - - - College of Capicultural Sciences 1 1 4 45 College of Capicultural Sciences 1 2 2 - College of Agricultural Sciences 1 2 2 - College of Gustene				
Master of Business Administration 81 81 91 104 Master of Business Administration and Accountancy 6 16 8 Master of Counseling - - 22 Master of Education 32 24 35 Master of Fine Arts 13 25 21 Master of Fine Arts 13 25 21 Master of Health Physics 9 10 11 Master of Public Health 59 53 39 Master of Science 431 412 453 Professional Science Master 5 2 3 Bachelor of Arts - - - College of Agricultural Sciences 1 - - College of Agricultural Sciences 1 2 2 College of Agricultural Sciences 1 2 2 College of Agricultural Sciences 1 2 2 College of Science 7 6 - College of Science 73 720 </td <td></td> <td></td> <td></td> <td></td>				
Master of Dusiness Administration and Accountancy 6 16 8 Master of Counseling - - 2 35 Master of Engineering 91 138 138 Master of Forestry 6 5 3 Master of Forestry 6 5 3 Master of Forestry 6 5 3 Master of Public Petity 34 24 20 Master of Public Petity 34 24 20 Master of Public Petity 34 24 20 Master of Science 431 412 453 Bachelor of Atts 2 2 - College of Susiness 8 6 - College of Usuines 365 358 373 College of Claucation 11 14 45 College of Susiness 2 2 - College of Susiness 22 21 - College of Susiness 22 21 - College of				
Master of Englineering 32 24 35 Master of Fine Arts 13 25 21 Master of Forestry 6 5 3 Master of Natural Resources 14 15 22 Master of Public Policy 34 24 20 Master of Science 6 - - - College of Agricultural Sciences 2 2 - - College of Corestry - 2 -	Master of Business Administration and Accountancy	6	16	
Master of Fine Arts 13 25 21 Master of Forestry 6 5 3 Master of Health Physics 9 10 11 Master of Public Health 59 53 39 Master of Public Health 59 53 39 Master of Public Policy 34 24 20 Master of Science 431 412 433 Professional Science Master 5 2 3 Bachelor of Arts 66 - - College of Agricultural Sciences 8 6 - College of Agricultural Sciences 1 - - College of Agricultural Sciences 1 2 - College of Agricultural Sciences 1 2 - College of Fine Arts 28 46 69 College of Gricultural Sciences 107 114 106 College of Agricultural Sciences 703 720 766 College of Gricultural Sciences 107 144	-	-	-	
Master of Fine Arts 13 25 21 Master of Forestry 6 5 3 Master of Natural Resources 14 15 22 Master of Natural Resources 14 15 22 Master of Public Policy 34 24 20 Master of Public Policy - 2 - College of Agricultral Sciences 1 - 2 College of Science 70 6 69 College of Collega Afracultral Sciences 107 114 106				
Master of Forestry 6 5 3 Master of Natural Resources 14 15 22 Master of Public Health 59 53 39 Master of Public Policy 34 24 20 Master of Science 431 412 453 Professional Science Master 5 2 3 Bachelor of Arts 0 - - College of Agricultural Sciences 2 2 - College of Fabric Sciences 1 - - College of Fabric Science 7 6 - College of Chorestry - 2 - College of Chorestry - 2 - College of Science 7 6 - College of Science 7 6 - College of Agricultural Sciences 12 2 - College of Agricultural Sciences 703 720 766 College of Agricultural Sciences 107 114 106	5 5			
Master of Natural Resources 14 15 22 Master of Public Policy 34 24 20 Master of Public Policy 34 412 453 Professional Science Master 5 871 942 391 Bachelor of Arts 2 2 - - College of Agricultural Sciences 2 2 - - College of Fusitings 8 6 - - - College of Forestry - 2 - - - - College of Forestry - 2 2 - - - - - - - - College of Forestry - 2 - <td></td> <td></td> <td></td> <td></td>				
Master of Public Policy 34 24 20 Master of Public Policy 34 24 20 Master of Science 431 412 453 Professional Science Master 5 2 3 Callege of Agricultural Sciences 2 2 - Callege of Business 8 6 - - College of Forestry - 2 - - College of Science 7 6 - - College of Science 700 393 - - College of Agricultural Sciences 107 114 106 - College of Science 707 114 106 - - College of Science 707 1	Master of Health Physics	9	10	11
Master of Public Policy 34 24 20 Master of Science 431 412 453 Professional Science Master 5 2 3 College of Arts 871 942 991 Callege of Apricultural Sciences 2 2 - College of Earth, Ocean, and Atmospheric Sciences 1 - - College of Education 111 14 15 College of Forestry - 2 2 College of Forestry - 2 2 College of Flue Arts 365 358 373 College of Flue Arts 28 46 69 Bachelor of Flue Arts 28 46 69 College of Business 22 21 - College of Business 703 720 706 College of Business 703 720 706 College of Earth, Ocean, and Atmospheric Sciences 103 1,295 College of Charth and Human Sciences 748 542 567				
Master of Science 431 412 453 Professional Science Master 5 2 3 Bachelor of Aris College of Adjicultural Sciences 2 2 - College of Business 8 6 - - - College of Earth, Ocean, and Atmospheric Sciences 1 - - - - College of Coceatry - 2 - - - - College of Coceatry - 2 - </td <td></td> <td></td> <td></td> <td></td>				
Professional Science Master 5 2 3 Bachelor of Arts 042 991 College of Agricultural Sciences 2 2 - College of Business 8 6 - College of Farth, Ocean, and Atmospheric Sciences 1 - - College of Forestry - 2 - - College of Coucation 111 14 15 - College of Forestry - 2 2 - College of Forestry - 2 2 - College of Fine Arts 28 46 69 Bachelor of Fine Arts 28 46 69 College of Business 22 21 - College of Gurultural Sciences 107 114 106 College of Gurultural Sciences 107 114 106 College of Earth, Ocean, and Atmospheric Sciences 107 114 106 College of Agricultural Sciences 796 892 886 C				
Bachelor of Arts 2 2 2 College of Business 8 6 - College of Earth, Ocean, and Atmospheric Sciences 1 - - College of Earth, Ocean, and Atmospheric Sciences 1 14 15 College of Forestry - 2 - College of Liberal Arts 365 358 373 College of Public Health and Human Sciences 1 2 2 College of Public Health and Human Sciences 7 6 - College of Agricultural Sciences 22 21 - College of Agricultural Sciences 452 480 495 College of Agricultural Sciences 107 114 106 College of Education 37 32 48 College of Education 37 32 48 College of Forestry 18 165 176 College of Education 37 32 48 College of Education 37 32 48 College of Education <td></td> <td></td> <td></td> <td></td>				
College of Agricultural Sciences 2 2 - College of Eath, Ocean, and Atmospheric Sciences 1 - - College of Education 11 14 15 College of Education 11 14 15 College of Forestry - 2 - College of Public Health and Human Sciences 1 2 2 College of Science 7 6 - College of Business 22 21 - College of Business 28 46 69 College of Business 703 700 706 College of Agricultural Sciences 107 114 106 College of Faustry 181 165 176 College of Faustry 181 165 176 College of Faustry 181 165 165		871	942	991
College of Business 8 6 - College of Education 11 14 15 College of Forestry - 2 - College of Forestry - 2 - College of Public Health and Human Sciences 1 2 2 College of Science 7 6 - - College of Agricultural Sciences 22 21 - - College of Agricultural Sciences 452 480 495 - College of Carbers 50 67 69 - - Bachelor of Science 703 720 706 - - College of Carbers y 181 165 176 - - College of Forestry 181 165 176 - - -<		0		
College of Earth, Ocean, and Atmospheric Sciences 1 - - College of Education 11 14 15 College of Forestry - 2 - College of Liberal Arts 365 358 373 College of Science 7 6 - 2 College of Science 7 6 - - College of Liberal Arts 28 46 69 - College of Liberal Arts 28 46 69 - - College of Business 22 21 - - - - College of Business 703 700 60 - 69 -				-
College of Education 11 14 15 College of Liberal Arts 365 358 373 College of Public Health and Human Sciences 1 2 2 College of Science 7 6 - College of Science 7 6 - College of Business 22 21 - College of Business 22 21 - College of Business 28 46 69 Bachelor of Science 50 67 69 Bachelor of Science 7 114 106 College of Agricultural Sciences 107 114 106 College of Education 37 32 48 College of Engineering 864 1,003 1,295 College of Liberal Arts 548 542 567 College of Science 491 496 537 College of Science 4179 4,444 4,816 Honors Bachelor of Arts 2 1 -				_
College of Liberal Arts 365 358 373 College of Public Health and Human Sciences 1 2 2 College of Science 7 6 - College of Business 22 21 - College of Agricultural Sciences 452 480 495 College of Agricultural Sciences 107 114 106 College of Earth, Ocean, and Atmospheric Sciences 107 114 106 College of Earth, Ocean, and Atmospheric Sciences 107 114 106 College of Forestry 181 165 176 College of Public Health and Human Sciences 796 892 886 College of Public Health and Human Sciences 4 2 1 College of Agricultural Sciences - - - College of Science 3 8 3		11	14	15
College of Public Health and Human Sciences 1 2 2 College of Science 7 6 - College of Science 7 6 - College of Business 22 21 - College of Business 22 21 - College of Jubral Arts 28 46 69 College of Agricultural Sciences 452 480 495 College of Earth, Ocean, and Atmospheric Sciences 107 114 106 College of Earth, Ocean, and Atmospheric Sciences 107 114 106 College of Forestry 181 165 176 College of Forestry 181 165 176 College of Public Health and Human Sciences 796 892 886 College of Agricultural Sciences 4 2 1 - College of Agricultural Sciences - - - - College of Agricultural Sciences - - - - - College of Agricultural Sciences <t< td=""><td></td><td>-</td><td></td><td>-</td></t<>		-		-
College of Science 7 6 - Bachelor of Fine Arts -				
Home Home <th< td=""><td></td><td></td><td></td><td>2</td></th<>				2
College of Business 22 21 - College of Liberal Arts 28 46 69 Bachelor of Science 50 67 69 College of Agricultural Sciences 452 480 495 College of Business 703 720 706 College of Eath, Ocean, and Atmospheric Sciences 107 114 106 College of Eath, Ocean, and Atmospheric Sciences 707 114 106 College of Forestry 181 165 176 College of Forestry 181 165 176 College of Forestry 181 165 176 College of Public Health and Human Sciences 796 892 886 College of Agricultural Sciences 4 2 1 College of Agricultural Sciences - - - College of Eath, Ocean, and Atmospheric Sciences - 2 - College of Forestry - 1 - - College of Forestry - 1 - - <td></td> <td></td> <td></td> <td>396</td>				396
College of Liberal Arts 28 46 69 Bachelor of Science 50 67 69 Bachelor of Science 60 67 69 College of Agricultural Sciences 452 480 495 College of Earth, Ocean, and Atmospheric Sciences 107 114 106 College of Education 37 32 48 College of Education 37 32 48 College of Education 37 32 48 College of Forestry 181 165 176 College of Forestry 181 165 176 College of Forestry 181 165 176 College of Agricultural Sciences 796 892 886 College of Agricultural Sciences 4,179 4,444 4,816 Honors Bachelor of Arts 6 2 1 6 College of Earth, Ocean, and Atmospheric Sciences - - - - College of Forestry - 1 - 2 6	Bachelor of Fine Arts			
50 67 69 Bachelor of Science	-			-
Bachelor of Science 452 480 495 College of Agricultural Sciences 703 720 706 College of Earth, Ocean, and Atmospheric Sciences 107 114 106 College of Earth, Ocean, and Atmospheric Sciences 107 114 106 College of Engineering 864 1,003 1,295 College of Forestry 181 165 176 College of Forestry 4,179 4,444 4,816 Honors Bachelor of Arts 4,179 4,444 4,816 Honors Bachelor of Arts - - - College of Agricultural Sciences - - - College of Forestry - 1 - College of Forestry - 1 - College of Forestry - 1 - College of Forestry <td< td=""><td>College of Liberal Arts</td><td></td><td></td><td></td></td<>	College of Liberal Arts			
College of Business 703 720 706 College of Earth, Ocean, and Atmospheric Sciences 107 114 106 College of Education 37 32 48 College of Engineering 864 1,003 1,295 College of Forestry 181 165 176 College of Forestry 181 165 176 College of Public Health and Human Sciences 796 892 886 College of Science 491 496 537 Honors Bachelor of Arts - - - College of Agricultural Sciences 4 2 1 College of Eagineering 2 - 3 College of Engineering 2 - 3 College of Forestry - 1 -	Bachelor of Science	50	07	00
College of Earth, Ocean, and Atmospheric Sciences 107 114 106 College of Education 37 32 48 College of Engineering 864 1,003 1,295 College of Forestry 181 165 176 College of Forestry 181 165 176 College of Public Health and Human Sciences 796 892 886 College of Science 491 496 537 College of Agricultural Sciences 4 2 1 College of Earth, Ocean, and Atmospheric Sciences - - - College of Earth, Ocean, and Atmospheric Sciences - 2 - College of Fugineering 2 - 3 - College of Fugineering 2 - 3 - - College of Fublic Health and Human Sciences 1 - 2 - 3 College of Science 3 8 3 3 3 3 College of Agricultural Sciences 1 - <td< td=""><td>College of Agricultural Sciences</td><td>452</td><td>480</td><td>495</td></td<>	College of Agricultural Sciences	452	480	495
College of Education 37 32 48 College of Engineering 864 1,003 1,295 College of Forestry 181 165 176 College of Liberal Arts 548 542 567 College of Science 491 496 537 College of Science 491 496 537 College of Arts - - - College of Agricultural Sciences 4 2 1 College of Earth, Ocean, and Atmospheric Sciences - 2 - College of Forestry - 1 - - College of Forestry - 1 - 2 - College of Forestry - 1 - 2 - 3 College of Forestry - 1 - 2 2 3 3 3 3 3 3 3 3 3 3 3 3 3 3 3 3 3 3 <				
College of Engineering 864 1,003 1,295 College of Forestry 181 165 176 College of Liberal Arts 548 542 567 College of Public Health and Human Sciences 796 892 886 College of Science 491 496 537 Honors Bachelor of Arts - - - College of Agricultural Sciences 4 2 1 College of Engineering 2 - 3 College of Engineering 2 - 3 College of Forestry - 1 - College of Engineering 2 - 3 College of Forestry - 1 - College of Engineering 29 28 18 College of Science 3 8 3 College of Business 1 - - College of Science 3 8 3 College of Science 3 2 2 College o				
College of Forestry 181 165 176 College of Liberal Arts 548 542 567 College of Public Health and Human Sciences 796 892 886 College of Science 491 496 537 Honors Bachelor of Arts - - - College of Agricultural Sciences 4 2 1 College of Eastiness - - - College of Engineering 2 - 3 College of Forestry - 1 - College of Forestry - 1 - 2 College of Forestry - 1 - 2 2 College of Forestry - 1 - 2 2 18 Honors Bachelor of Science 3 8 3 3 3 3<				
College of Public Health and Human Sciences 796 892 886 College of Science 491 496 537 Honors Bachelor of Arts 4,179 4,444 4,816 College of Agricultural Sciences 4 2 1 College of Agricultural Sciences - - - College of Earth, Ocean, and Atmospheric Sciences - 2 - College of Earth, Ocean, and Atmospheric Sciences - 1 - College of Engineering 2 - 3 College of Forestry - 1 - College of Forestry - 1 - 2 2 3 College of Science 3 8 3 3 3 3 College of Business 1 - - - - - College of Agricultural Sciences 1 - - - - College of Business 7 2 8 6 2 2 2 2 2 2 <td></td> <td></td> <td></td> <td></td>				
$\begin{array}{c c} \mbox{College of Science} & \mbox{491} & \mbox{496} & \mbox{537} \\ \hline \mbox{4,179} & \mbox{4,444} & \mbox{4,816} \\ \hline \mbox{Honors Bachelor of Arts} \\ \mbox{College of Agricultural Sciences} & \mbox{4} & \mbox{2} & \mbox{1} \\ \mbox{College of Business} & \mbox{-} & \mbox{-} & \mbox{-} & \mbox{-} \\ \mbox{College of Engineering} & \mbox{2} & \mbox{-} & \mbox{-} \\ \mbox{College of Engineering} & \mbox{2} & \mbox{-} & \mbox{-} \\ \mbox{College of Forestry} & \mbox{-} & \mbox{1} & \mbox{-} \\ \mbox{College of Forestry} & \mbox{-} & \mbox{1} & \mbox{-} & \mbox{-} \\ \mbox{College of Forestry} & \mbox{-} & \mbox{1} & \mbox{-} & \mbox{-} \\ \mbox{College of Science} & \mbox{-} & \mbox{-} & \mbox{-} \\ \mbox{College of Science} & \mbox{-} & \mbox{-} & \mbox{-} \\ \mbox{College of Business} & \mbox{-} & \mbox{-} & \mbox{-} \\ \mbox{College of Business} & \mbox{-} & \mbox{-} & \mbox{-} \\ \mbox{College of Business} & \mbox{-} & \mbox{-} & \mbox{-} \\ \mbox{College of Agricultural Sciences} & \mbox{-} & \mbox{-} & \mbox{-} \\ \mbox{College of Business} & \mbox{-} & \mbox{-} & \mbox{-} \\ \mbox{College of Business} & \mbox{-} & \mbox{-} & \mbox{-} \\ \mbox{College of Business} & \mbox{-} & \mbox{-} & \mbox{-} \\ \mbox{College of Earth, Ocean, and Atmospheric Sciences} & \mbox{-} & \mbox{-} & \mbox{-} \\ \mbox{College of Engineering} & \mbox{-} & \mbox{-} & \mbox{-} \\ \mbox{College of Engineering} & \mbox{-} & \mbox{-} & \mbox{-} \\ \mbox{-} \\ \mbox{-} & \mbox{-} & \mbox{-} & \mbox{-} \\ \mbox{-} \\ \mbox{-} \\ \mbox{-} & \mbox{-} & \mbox{-} \\ \mbox{-} \\ \mbox{-} \\ \mbox{-} & \mbox{-} & \mbox{-} \\ \mbox{-} \\ \mbox{-} \\ \mbox{-} & \mbox{-} & \mbox{-} \\ $				
Honors Bachelor of Arts4,1794,4444,816College of Agricultural Sciences421College of BusinessCollege of Earth, Ocean, and Atmospheric Sciences-2-College of Engineering2-3College of Forestry-1-College of Forestry1-2College of Science383College of Science383College of Science383Honors Bachelor of Fine ArtsCollege of Agricultural Sciences1College of Agricultural Sciences1College of Business1Honors Bachelor of Science1College of Earth, Ocean, and Atmospheric Sciences322College of Earth, Ocean, and Atmospheric Sciences322College of Engineering504641College of Forestry241College of Forestry241College of Cliberal Arts6119College of Science476237College of Science476237College of Science476237College of Science476237College of Science476237College of Science476237College of Science47 <t< td=""><td>-</td><td></td><td></td><td></td></t<>	-			
Honors Bachelor of Arts College of Agricultural Sciences 4 2 1 College of Business - - - College of Earth, Ocean, and Atmospheric Sciences - 2 - College of Engineering 2 - 3 College of Forestry - 1 - College of Public Health and Human Sciences 1 - 2 College of Science 3 8 3 College of Business 1 - 2 College of Science 3 8 3 College of Agricultural Sciences 1 - - College of Business 1 - - College of Agricultural Sciences 1 - - College of Agricultural Sciences 15 12 11 College of Earth, Ocean, and Atmospheric Sciences 3 2 2 College of Earth, Ocean, and Atmospheric Sciences 3 2 2 College of Engineering 50 46 41 College of Engineering 50 46 41	College of Science			
College of BusinessCollege of Earth, Ocean, and Atmospheric Sciences-2-College of Engineering2-3College of Forestry-1-College of Dubic Health and Human Sciences1-2College of Public Health and Human Sciences1-2College of Science383College of Science383Honors Bachelor of Fine Arts292818College of Business1College of Agricultural Sciences1College of Agricultural Sciences151211College of Earth, Ocean, and Atmospheric Sciences322College of Engineering504641College of Forestry241College of Dubic Health and Human Sciences14138College of Science476237144152117144152117	Honors Bachelor of Arts	ч, но	-1,-1-1	4,010
College of Earth, Ocean, and Atmospheric Sciences-2-College of Engineering2-3College of Forestry-1-College of Iberal Arts19159College of Dublic Health and Human Sciences1-2College of Science383College of Business1-2Honors Bachelor of Fine ArtsCollege of Agricultural Sciences1-College of Agricultural Sciences1512College of Earth, Ocean, and Atmospheric Sciences32College of Earth, Ocean, and Atmospheric Sciences32College of Forestry241College of Forestry241College of Dubineal Arts6119College of Public Health and Human Sciences14138College of Science476237College of Science476237	College of Agricultural Sciences	4	2	1
College of Engineering 2 - 3 College of Forestry - 1 - 1 - College of Liberal Arts 19 15 9 1 - 2 College of Public Health and Human Sciences 1 - 2 28 18 Honors Bachelor of Fine Arts 29 28 18 - - Honors Bachelor of Science 1 - - - - Honors Bachelor of Science 1 - - - - College of Agricultural Sciences 15 12 11 - - College of Earth, Ocean, and Atmospheric Sciences 3 2 2 2 6 College of Engineering 50 46 41 College of Forestry 2 4 1 College of Liberal Arts 6 11 9 9 College of Science 47 62 37 College of Science 47 62 37 144 152		-	-	-
College of Forestry - 1 - College of Liberal Arts 19 15 9 College of Public Health and Human Sciences 1 - 2 College of Science 3 8 3 Honors Bachelor of Fine Arts 29 28 18 College of Business 1 - - Honors Bachelor of Science 1 - - College of Business 1 - - Honors Bachelor of Science 1 - - College of Business 7 2 8 College of Business 7 2 8 College of Earth, Ocean, and Atmospheric Sciences 3 2 2 College of Education - - - - College of Engineering 50 46 41 College of Forestry 2 4 1 College of Dublic Health and Human Sciences 14 13 8 College of Science 47 62 37 College of Science 47 62 37 144 152 117 </td <td></td> <td>-</td> <td></td> <td>-</td>		-		-
$\begin{array}{c c} \mbox{College of Liberal Arts} & 19 & 15 & 9 \\ \mbox{College of Public Health and Human Sciences} & 1 & - & 2 \\ \mbox{College of Science} & 3 & 8 & 3 \\ \mbox{29} & 28 & 18 \\ \mbox{Honors Bachelor of Fine Arts} \\ \mbox{College of Business} & 1 & - & - \\ \mbox{College of Business} & 1 & - & - \\ \mbox{Honors Bachelor of Science} & & & & \\ \mbox{College of Agricultural Sciences} & 15 & 12 & 11 \\ \mbox{College of Business} & 7 & 2 & 8 \\ \mbox{College of Earth, Ocean, and Atmospheric Sciences} & 3 & 2 & 2 \\ \mbox{College of Education} & - & - & - \\ \mbox{College of Figureering} & 50 & 46 & 41 \\ \mbox{College of Forestry} & 2 & 4 & 1 \\ \mbox{College of Forestry} & 2 & 4 & 1 \\ \mbox{College of Public Health and Human Sciences} & 14 & 13 & 8 \\ \mbox{College of Science} & & 47 & 62 & 37 \\ \mbox{Total Health and Human Sciences} & 14 & 152 & 117 \\ \mbox{College of Science} & & 47 & 62 & 37 \\ \mbox{Total Health Intervalue Arths} & & 144 & 152 & 117 \\ \mbox{Total Health Intervalue Arths} & & 144 & 152 & 117 \\ \mbox{Total Health Intervalue Arths} & & 144 & 152 & 117 \\ \mbox{Total Health Intervalue Arths} & & 144 & 152 & 117 \\ \mbox{Total Health Intervalue Arths} & & 144 & 152 & 117 \\ \mbox{Total Health Intervalue Arths} & & 144 & 152 & 117 \\ \mbox{Total Health Intervalue Arths} & & 144 & 152 & 117 \\ \mbox{Total Health Intervalue Arths} & & 144 & 152 & 117 \\ \mbox{Total Health Intervalue Arths} & & 144 & 152 & 117 \\ \mbox{Total Health Intervalue Arths} & & 144 & 152 & 117 \\ \mbox{Total Health Intervalue Arths} & & 144 & 152 & 147 \\ \mbox{Total Health Intervalue Arths} & & 144 & 152 & 147 \\ \mbox{Total Health Intervalue Arths} & & 144 & 152 & 147 \\ \mbox{Total Health Intervalue Arths} & & 144 & 152 & 147 \\ \mbox{Total Health Intervalue Arths} & & 144 & 152 & 147 \\ \mbox{Total Health Intervalue Arths} & & 144 & 152 & 147 \\ \mbox{Total Health Intervalue Arths} & & 144 & 152 & 147 \\ \mbox{Total Health Intervalue Arths} & & 144 & 152 & 147 \\ \mbox{Total Health Intervalue Arths} & & 144 & 152 & 147 \\ Total Health Inte$		-		-
College of Science383Honors Bachelor of Fine Arts College of Business1Honors Bachelor of Science1Honors Bachelor of Science1College of Agricultural Sciencess151211College of Business728College of Earth, Ocean, and Atmospheric Sciences322College of EducationCollege of Fungineering504641College of Forestry241College of Liberal Arts6119College of Science476237College of Science4762117		19		9
292818Honors Bachelor of Fine Arts College of Business1-Honors Bachelor of Science1-Honors Bachelor of Science1-College of Agricultural Sciencess1512College of Business72BCollege of Earth, Ocean, and Atmospheric Sciences3College of EducationCollege of Engineering5046College of Liberal Arts611S611College of Science4762College of Science4762College of Science47117		1	-	2
Honors Bachelor of Fine Arts 1 - - College of Business 1 - - Honors Bachelor of Science 1 - - College of Agricultural Sciences 15 12 11 College of Business 7 2 8 College of Earth, Ocean, and Atmospheric Sciences 3 2 2 College of Education - - - College of Forestry 2 4 11 College of Liberal Arts 6 11 9 College of Science 47 62 37 144 152 117	College of Science			
College of Business1Honors Bachelor of Science1College of Agricultural Sciences151211College of Business728College of Earth, Ocean, and Atmospheric Sciences322College of EducationCollege of Engineering504641College of Forestry241College of Liberal Arts6119College of Science476237144152117	Honors Bachelor of Fine Arts	29	28	18
College of Agricultural Sciences 15 12 11 College of Business 7 2 8 College of Earth, Ocean, and Atmospheric Sciences 3 2 2 College of Education - - - College of Engineering 50 46 41 College of Forestry 2 4 1 College of Liberal Arts 6 11 9 College of Public Health and Human Sciences 14 13 8 College of Science 47 62 37 144 152 117		1	-	-
College of Agricultural Sciences 15 12 11 College of Business 7 2 8 College of Earth, Ocean, and Atmospheric Sciences 3 2 2 College of Education - - - College of Engineering 50 46 41 College of Forestry 2 4 1 College of Liberal Arts 6 11 9 College of Public Health and Human Sciences 14 13 8 College of Science 47 62 37 144 152 117		1	-	-
College of Business728College of Earth, Ocean, and Atmospheric Sciences322College of EducationCollege of Engineering504641College of Forestry241College of Liberal Arts6119College of Public Health and Human Sciences14138College of Science476237144152117			1.5	
College of Earth, Ocean, and Atmospheric Sciences322College of EducationCollege of Engineering504641College of Forestry241College of Liberal Arts6119College of Public Health and Human Sciences14138College of Science476237144152117				
College of Education - - - College of Engineering 50 46 41 College of Forestry 2 4 1 College of Liberal Arts 6 11 9 College of Public Health and Human Sciences 14 13 8 College of Science 47 62 37 144 152 117	-			
College of Engineering 50 46 41 College of Forestry 2 4 1 College of Liberal Arts 6 11 9 College of Public Health and Human Sciences 14 13 8 College of Science 47 62 37 144 152 117		-		-
College of Liberal Arts 6 11 9 College of Public Health and Human Sciences 14 13 8 College of Science 47 62 37 144 152 117	-	50	46	41
College of Public Health and Human Sciences 14 13 8 College of Science 47 62 37 144 152 117	College of Forestry	2	4	1
College of Public Health and Human Sciences 14 13 8 College of Science 47 62 37 144 152 117	College of Liberal Arts	6	11	9
College of Science 47 62 37 144 152 117	•		13	8
<u>144</u> 152 117	-			
10ta Degrees contened 0,020 0,007 6,807	Total Degrees Conferred			
		0,025	0,307	0,007

Number of Degrees						
	2014-15	2015-16	2016-17			
Bachelor	4,803	5,084	5,416			
Master	851	929	966			
M.A.I.S.	20	13	25			
First Professional	140	151	127			
Doctorate	211	210	273			
Total Degrees	6,025	6,387	6,807			

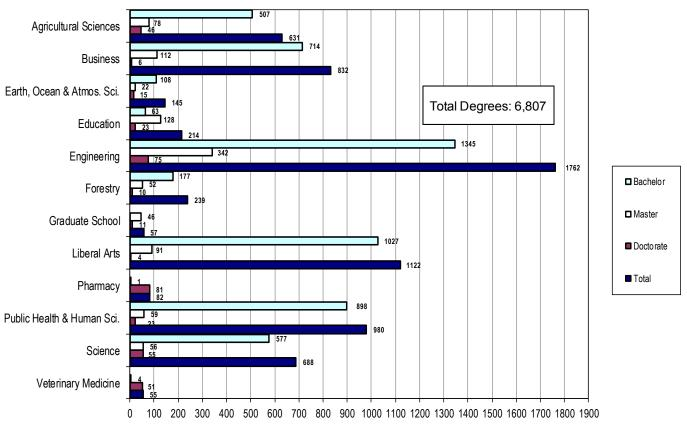
Number of Students

	2014-15	2015-16	2016-17	
Student Receiving	F 400	F 700		
1 Degree	5,488	5,789	6,255	
2 Degrees	258	284	267	
3 Degrees	7	10	6	
Total Students	5,753	6,083	6,528	

Index

	Page
Age	7
By College / School	2–5, 7–9
By Degree Type	1– 5, 7–10
By Gender	2–3, 7, 9
By Major	4–5
By Residency	7
Certificates and Endorsements	6
Grade Point Averages	9
Highlights	12
History of Degree Conferred	10
International	3
M.A.I.S Degrees	6
ROTC Commissions	6
U.S. Minorities	3

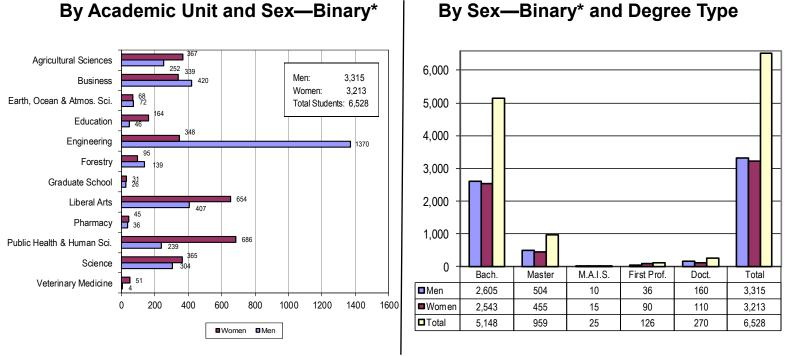




Degrees Conferred by Academic Unit and Degree Type

Duplicated headcount of students receiving more than one degree. Doctorate includes first professional degrees.

Number of Students graduated



First Degree only, unduplicated headcount.

*These numbers are based on self-reported sex with two options to meet federal reporting requirements. OSU is working on data processes to collect and allow the reporting of gender identity categories, but these are not yet available in the student data system

Degrees Conferred to U.S. Minorities / International Students

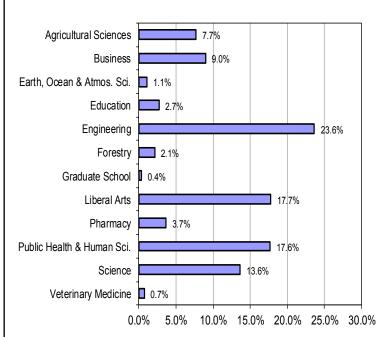
Degrees Awarded to U.S. Minorities by Academic Unit and Degree Type

		• • • • • •			Two or	
College/School	American Indian	Asian/ Pac. Is.	Black	Hispanic	More Races	Total
Agricultural Sciences	8	11	6	42	38	105
Business	4	39	3	46	30	122
Earth, Ocean & Atmos. Sci.	-	3	1	4	7	15
Education	1	9	3	16	8	37
Engineering	5	132	10	98	76	321
Forestry	2	4	-	10	13	29
Graduate School	1	1	1	2	-	5
Liberal Arts	4	44	24	97	72	241
Pharmacy	-	38	2	2	8	50
Public Health & Human Sci.	8	54	19	100	59	240
Science	2	88	4	46	45	185
Veterinary Medicine	1	2	-	4	3	10
Bachelor	31	344	58	396	219	1,141
Master	3	30	7	56	25	130
M.A.I.S.	-	-	1	2	2	3
First Professional	1	39	2	6	9	59
Doctorate	1	12	5	7	5	27
Total Minorities	36	425	73	467	260	1,360
Percent of degrees awarded	o U.S. minorit	ies = 21%				

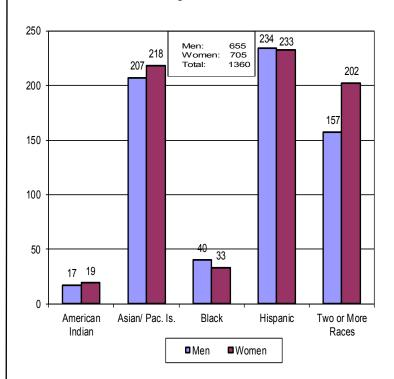
International Student Degrees by Academic Unit and Degree Type

	First						
College/School	Bachelor	Master	M.AI.S P	rofessional	Doctorate	Total	
Agricultural Sciences	9	11	-	-	18	38	
Business	117	63	-	-	4	184	
Earth, Ocean & Atmos. Sci.	1	3	-	-	1	5	
Education	-	-	-	-	-	-	
Engineering	132	199	-	-	44	375	
Forestry	-	3	-	-	4	7	
Graduate School	-	5	-	-	1	11	
Liberal Arts	41	6	-	-	2	49	
Pharmacy	-	-	-	-	4	4	
Public Health & Human Sci.	20	3	-	-	4	27	
Science	20	7	-	-	16	43	
Veterinary Medicine	-	2	-	1	-	3	
Total	340	302	•	1	98	746	
Percent of degrees awarded	to Internatio	nal Studen	ts = 11%				

Academic Unit Percent U.S. Minority



Degrees Awarded to U.S. Minorities by Gender



First Degree only, unduplicated headcount. Minority status is self-reported. International students are identified by citizenship code. Students with unknown visa type are not included in International counts.

Graduation Summary 2016-17 • 4

Degrees Awarded by Major—Academic Year BACH MASTER DOC TOTAL COLLEGE/SCHOOL BACH MA

Sustainability

TOTAL

BACH MASTER DOC TOTAL

COLLEGE/SCHOOL	BACH	MASTE	R DOC	TOTAL
College of Agricultural Sciences				
Agricultural Business				
Management	32	-	-	32
Agricultural Education	-	10	-	10
Agricultural Sciences	101	-	-	101
Animal Science	-	8	2	10
Animal Sciences	86	-	-	86
Applied Economics	-	2	2	4
Bioresource Research	20	-	-	20
Botany	14	-	-	14
Botany and Plant Pathology	-	4	9	13
Crop and Soil Science	18	-	-	18
Crop Science	-	7	4	11
Environmental Economics and				
Policy	13	-	-	13
Fisheries and Wildlife				
Administration	-	3	-	3
Fisheries and Wildlife Sciences	121	-	-	121
Fisheries Science	-	8	5	13
Food Science and Technology	45	7	8	60
Horticulture	43	8	2	53
International Studies	1	-	-	1
Rangeland Sciences	9	-	-	9
Soil Science	-	3	1	4
Sustainability	4	-	-	4
Toxicology	-	4	8	12
Wildlife Science	-	14	5	19
TOTAL	507	78	46	631
College of Business				
Accountancy	85	-	-	85
Apparel Design	13	-	-	13
Business Administration	120	104	-	224
Business Administration and				
Accountancy	-	8	-	8
Business Information Systems	80	-	-	80
Design and Human Environment	-	-	6	6
Finance	110	-	-	110
Innovation Management	9	-	-	9
Interior Design	24	-	-	24
Management	112	-	-	112
Marketing	111	-	-	111
Merchandising Management	46	-	-	46
Our tain a billt				

_

-

College of Education				
Adult and Higher Education	-	1	-	1
Adult Education	-	11	-	11
Counseling	-	35	13	48
Education	63	24	7	94
Mathematics Education	-	5	-	5
Science Education	-	3	3	6
Teaching	-	39	-	39
Teaching: Elementary Education	-	6	-	6
Teaching: Language Arts		Ũ		Ū
Education	-	4	-	4
TOTAL	63	128	23	214
College of Earth, Ocean, and Atm	ospheric S	<u>ciences</u>		
Earth Sciences	24	-	-	24
Environmental Sciences	81	-	-	81
Geography	1	4	2	7
Geology	2	1	-7	10
••	2		1	
Marine Resource Management	-	8	-	8
Ocean, Earth and Atmospheric				
Sciences	-	9	4	13
Oceanography	-	-	2	2
TOTAL	108	22	15	145
College of Engineering				
Biological and Ecological				
Engineering	-	-	2	2
Biological Engineering	47	-	-	47 152
Chemical Engineering	130	17	5	
Civil Engineering	107	48	10 18	165
Computer Science Construction Engineering	495	81	18	594
Management	73	-	-	73
Ecological Engineering	19	-	-	19
Electrical and Computer				
Engineering	123	58	17	198
Energy Systems Engineering	29	-	-	29
Environmental Engineering	23	18	2	43
Industrial Engineering	57	22	6	85
International Studies	6	-	-	6
Manufacturing Engineering	15	-	-	15
Materials Science	-	9	5	14
Mechanical Engineering	177	48	5	230
Medical Physics	-	2	1	3
Nuclear Engineering	34	12	3	49
	01			
Radiation Health Physics	7	16	-	23
Radiation Health Physics Robotics		16 11	- 1	23 12
-			- 1 -	

Graduation Summary 2016-17 • 5

COLLEGE/SCHOOL	BACH	MASTER	DOC	TOTAL	С
College of Forestry					
Forest Ecosystems and Society	-	13	5	18	
Forest Engineering	15	-	-	15	
Forest Management	9	-	-	9	
Forest Operations Management	2	-	-	2	
Forest Science	-	-	2	2	
Forestry	19	-	-	19	
Natural Resources	102	22	-	124	
Recreation Resource Management	4	-	-	4	
Renewable Materials	10	-	-	10	
Sustainability	3	-	-	3	
Sustainable Forest Management	-	13	1	14	
Tourism and Outdoor Leadership	13	-	-	13	
Wood Science	-	4	2	6	
TOTAL	177	52	10	239	
Graduate School					I
Comparative Health Sciences	-	2	1	3	
Environmental Sciences	-	1	4	5	
Interdisciplinary Studies	-	25	-	25	
Molecular and Cellular Biology	-	2	4	6	
Water Resources Engineering	-	5	2	7	
Water Resources Policy and		-	-		
Management	-	9	-	9	
Water Resources Science	-	2	-	2	
TOTAL	-	46	11	57	
College of Liberal Arts					
American Studies	2	-	-	2	
Anthropology	55	-	-	55	
Applied Anthropology	-	10	1	11	
Applied Ethics	-	4	-	4	
Applied Visual Arts	21	-	-	21	
Art College Student Services	6	-	-	6	
College Student Services Administration	-	12	-	12	
Creative Writing	-	21	-	21	
Digital Communication Arts	108	-	-	108	
Economics	124	-	-	124	
English	41	11	-	52	
Ethnic Studies	3	-	-	3	ļ
French	6	-	-	6	1
German	5	-	-	5	
Graphic Design	23	-	-	23	
History	47	-	-	47	ļ
History of Science	-	1	1	2	

4

-

4

-

International Studies

OLLEGE/SCHOOL	BACH	MASTER	DOC	тоти
Liberal Studies	75	-	-	75
Music	23	-	-	23
Philosophy	6	-	-	6
Political Science	79	-	-	79
Psychology	194	-	-	194
Public Policy	-	20	2	22
Religious Studies	3	-	-	3
Social Science	8	-	-	8
Sociology	97	-	-	97
Spanish	10	-	-	10
Speech Communication	66	-	-	66
Sustainability	3	-	-	3
Women, Gender, and Sexuality Studies	18	12	-	30
TOTAL	1,027	91	4	1,122
College of Pharmacy				
Pharmaceutical Sciences	-	1	4	5
Pharmacy	-	I	4 1	5 1
,	-	-	I	Т
Pharmacy, Doctor of Pharmacy (4-year)			76	70
	-	-	76	76
TOTAL	-	1 -	81	82
College of Public Health and Hum	an Sciences	5		
Athletic Training	17	-	-	17
Exercise and Sport Science	141	1	-	142
Human Development and Family				
Sciences	349	-	-	349
Human Development and Family				
Studies	-	9	6	15
International Studies	4	-	-	4
Kinesiology	129	9	4	142
Nutrition	46	1	3	50
Public Health	211	39	10	260
Sustainability				1
TOTAL	1 898	-	- 23	
	090	59	23	980
College of Science				
Biochemistry and Biophysics	26	3	5	34
BioHealth Sciences	112	-	-	112
Biology	162	-	-	162
Chemistry	46	5	18	69
General Science	17	-	-	17
Integrative Biology	-	1	4	5
International Studies	3	-	-	3
Mathematics	54	13	6	73
Microbiology	80	2	6	88
Physics	22	11	7	40
Statistics	-	17	2	19
Sustainability	1	-	-	1
Zoology	54	4	7	65
TOTAL	577	56	55	688
Collogo of Votorinary Medicine				
College of Veterinary Medicine			E1	- 4
Veterinary Medicine - DVM	-	-	51	51
Veterinary Science TOTAL	-	4	51	4 55
		•		
TOTAL University	5,416	991	400	6,807
	-			

Master of Arts in Interdisciplinary Studies (M.A.I.S.) Degrees

Concentration	Number
Adult Education	3
Anthropology	3
Applied Anthropology	1
Business Administration	2
Education	4
Ethnic Studies	3
Foreign Languages and Literatures	2
Forest Ecosystems and Society	1
History	2
History of Science	1
Human Development and Family Studies	2
Kinesiology	2
Music	2
Philosophy	3
Total	75
TOTAL NUMBER OF M.A.I.S. DEGREES AWARDED	25

Note: Each M.A.I.S. degree is comprised of three concentrations, one primary and two secondary. One concentration must be from the College of Liberal Arts.

ROTC Commissions							
	2012-13	2013-14	2014-15	2015-16	2016-17		
Air Force	11	13	6	8	7		
Army	49	28	17	16	12		
Navy/Marines	39	34	14	20	19		
TOTAL	99	75	37	44	38		
Source: ROTC	units.						

Certificates and Credentials Conferred

Certificate			
Accountancy	-	1	1
Accounting	1	-	1
Applied Ethics	-	2	2
Business Analytics	2	3	5
College and University Teaching	10	15	25
Fisheries Management	4	3	7
Food in Culture and Social Justice	-	1	1
Forests and Climate Change	-	2	2
Geographic Information Science	29	21	50
Gerontology	-	6	6
Marine Resource Management	-	1	1
Medical Humanities	8	24	32
Public Health	-	2	2
Sustainable Natural Resources	2	4	6
Urban Forestry	4	4	8
Water Conflict Management and Transformation	4	11	15
Wildlife Management	2	8	10
Total Certificate	66	108	174

Initial Licensures, and Endorsements Conferred

	Men	Women	Total
Individuals Receiving Initial Licensure at Multiple Subject Level (Unduplicated Headcount)	4	35	39
Area of Initial Licensure (Duplicated Total)			
Early Childhood Teacher Education	4	35	39
Elementary Education	4	35	39
Junior High/Middle School	-	1	1
Total	8	71	79
Individuals Receiving Initial Licensure in Single Subje	ct		
Advanced Mathematics	2	2	4
Agricultural Science and Technology	1	8	9
Biology Education	4	5	9
Chemistry Education	0	4	4
Family and Consumer Science	-	1	1
Health Education	-	3	3
Integrated Science Education	6	5	11
Language Arts Education	5	11	16
Mathematics, Basic	-	1	1
Social Science Education	9	5	14
Spanish Language	1	0	1
Total	28	45	73
Specialized Endorsements			
Counseling, Track I	-	8	8
Counseling, Track II	-	8	8
ESOL/Bilingual	2	23	25
Music Education	3	4	7
Physical Education	4	3	7
Physical Education, Adapted	4	3	7
Physics Education	2	0	2
Reading	-	1	1
Total	15	50	65

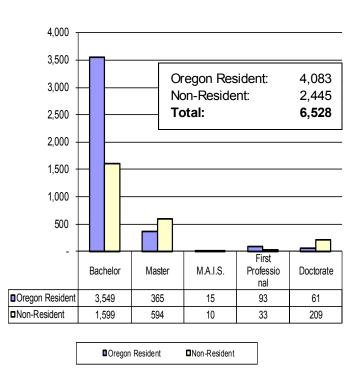
Degrees Conferred by Type and College

Degree		AGR	BUS	EOAS	ED	ENGR	FOR	GRAD	LA	PHARM	PHHS	SCI	VM	Tota
BA	Bachelor of Arts	-	-	-	15	6	-	-	373	-	2	-	-	396
BFA	Bachelor of Fine Arts	-	-	-	-	-	-	-	69	-	-	-	-	69
BS	Bachelor of Science	495	706	106	48	1,295	176	-	567	-	886	537	-	4,816
HBA	Honors Bachelor of Arts	1	-	-	-	3	-	-	9	-	2	3	-	18
HBS	Honors Bachelor of Science	11	8	2	-	41	1	-	9	-	8	37	-	117
EDM	Master of Education	-	-	-	24	-	-	-	11	-	-	-	-	35
MA	Master of Arts	-	-	-	-	-	-	-	37	-	-	-	-	37
MAG	Master of Agriculture	1	-	-	-	-	-	-	-	-	-	-	-	1
MAT	Master of Arts Teaching	-	-	-	49	-	-	-	-	-	-	-	-	49
MBA	Master of Business Administration	-	104	-	-	-	-	-	-	-	-	-	-	104
MBAA	Master of Business Administration and Accountancy	-	8	-	-	-	-	-	-	-	-	-	-	8
MCOUN	Master of Counseling	-	-	-	22	-	-	-	-	-	-	-	-	22
MENG	Master of Engineering	-	-	-	-	138	-	-	-	-	-	-	-	138
MF	Master of Forestry	-	-	-	-	-	3	-	-	-	-	-	-	3
MFA	Master of Fine Arts	-	-	-	-	-	-	-	21	-	-	-	-	21
MHP	Master of Health Physics	-	-	-	-	11	-	-	-	-	-	-	-	11
MNR	Master of Natural Resources	-	-	-	-	-	22	-	-	-	-	-	-	22
MPH	Master of Public Health	-	-	-	-	-	-	-	-	-	39	-	-	39
MPP	Master of Public Policy	-	-	-	-	-	-	-	20	-	-	-	-	20
MS	Master of Science	74	-	22	33	193	27	21	2	1	20	56	4	453
PSM	Professional Science Master	3	-	-	-	-	-	-	-	-	-	-	-	3
MAIS	Master of Arts in Interdisciplinary Studies	-	-	-	-	-	-	25	-	-	-	-	-	25
D PHAR	Doctor of Pharmacy	-	-	-	-	-	-	-	-	76	-	-	-	76
DVM	Doctor of Veterinary Medicine	-	-	-	-	-	-	-	-	-	-	-	51	51
EDD	Doctor of Education	-	-	-	2	-	-	-	-	-	-	-	-	2
PHD	Doctor of Philosophy	46	6	15	21	75	10	11	4	5	23	55	-	271
TOTAL		631	832	145	214	1,762	239	57	1,122	82	980	- 688	- 55	6,807
Degree		AGR	BUS	EOAS	ED	ENGR	FOR	GRAD	LA	PHARM	PHHS	SCI	VM	Tota

Average Age of Graduates

				First	
College/School	Bachelor	Master	M.A.I.S Pro	ofessional	Doctorate
AGR	26.3	29.3			33.8
BUS	24.2	29.5			36.8
EOAS	28.7	27.7			32.6
ED	24.8	32.8			42.6
ENGR	26.4	27.6			32.6
FOR	29.4	33.9			35.8
GRAD		30.2	31.9		33.2
LA	26.7	29.2			37.2
PHARM		24.0		28.4	33.5
PHHS	25.6	29.3			34.7
SCI	23.7	28.6			32.1
VM		33.5		28.6	
All	25.9	29.4	31.9	28.5	34.0

Residency of Graduates



Headcount of Students Awarded a Degree By College/School

Graduation Summary 2016-17 • 8

		Bachelor			Master			Doctorate		AII	-
College/School	# of Students	% of Total for College	% of Total Bach. Deg. for Univ.	# of Students	% of Total % of Total for Mast. Deg. for College Univ.	% of Total Mast. Deg. for Univ.	# of Students	% of Total for College	% of Total Doct. Deg. for Univ.	Total Students	%
Agricultural Sciences	498	80.5	9.7	75	12.1	7.6	46	7.4	11.6	619	9.5
Business	641	84.5	12.5	112	14.8	11.4	9	0.8	1.5	759	11.6
Earth, Ocean, and Atmospheric Sciences	103	73.6	2.0	22	15.7	2.2	15	10.7	3.8	140	2.1
Education	61	29.0	1.2	126	0.09	12.8	23	11.0	5.8	210	3.2
Engineering	1,301	75.7	25.3	342	19.9	34.8	75	4.4	18.9	1,718	26.3
Forestry	173	73.9	3.4	52	22.2	5.3	Ø	3.8	2.3	234	3.6
Graduate School*	0	0.0	0.0	46	80.7	4.7	7	19.3	2.8	57	0.9
Liberal Arts	996	91.0	18.8	91	8.6	9.2	4	0.4	1.0	1,061	16.3
Pharmacy**	0	0.0	0.0	-	1.2	0.1	80	98.8	20.2	81	1.2
Public Heatth and Human Sciences	845	91.4	16.4	57	6.2	5.8	23	2.5	5.8	925	14.2
Science	560	83.7	10.9	56	8.4	5.7	53	7.9	13.4	699	10.2
Veterinary Medicine***	0	0.0	0.0	4	7.3	0.4	51	92.7	12.9	55	0.8
TOTAL	5,148	78.9	100.0	984	15.1	100.0	396	6.1	100.0	6,528	100.0
Eiret dearee only undunlicated headcount											

First degree only, unduplicated headcount.

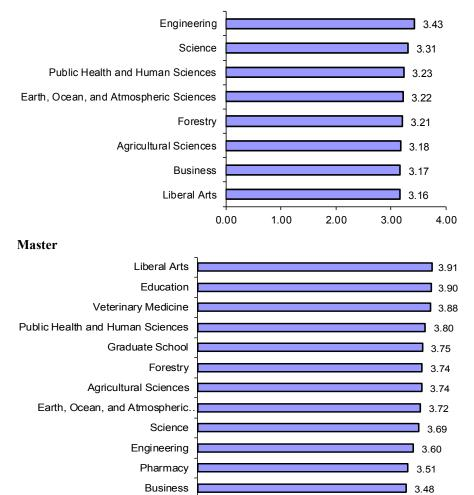
***Doctorate in Veterinary Medicine include D.V.M. First Professional degrees. *Masters in Graduate School include students receiving M.A.I.S. degrees. **Doctorates in Pharmacy include Pharm D. First Professional degrees.



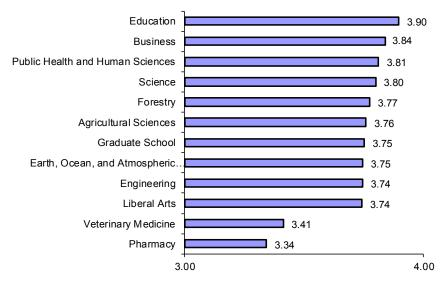
٦

Grade Point Average of Graduates

Bachelor



Doctorate and First Professional



0.00

1.00

2.00

3.00

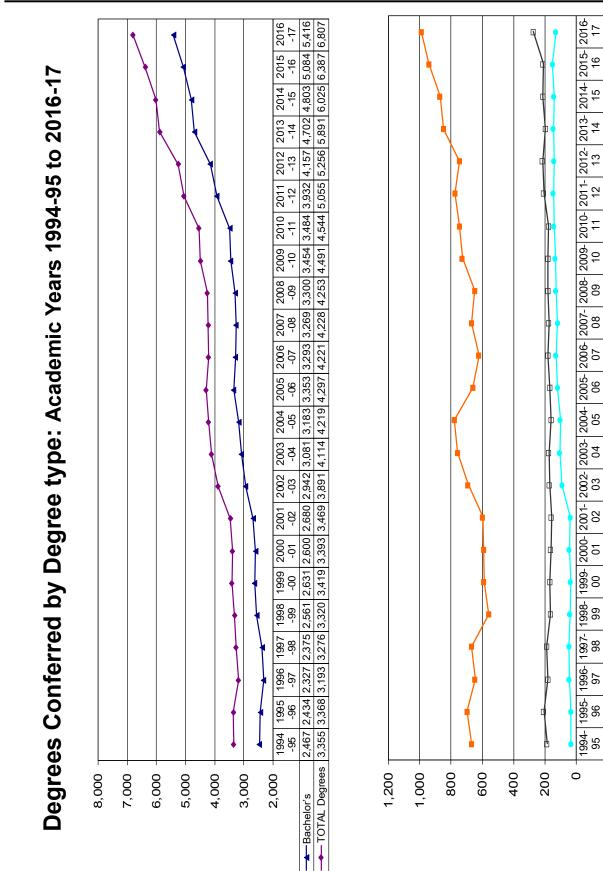
4.00

by Degre and Gene	•••	
	2016	201
Bachelor		
Men	3.20	3.2
Women	3.28	3.3
ALL	3.24	3.2
Master		
Men	3.62	3.6
Women	3.77	3.7
ALL	3.69	3.7
M.A.I.S.		
Men	3.70	3.7
Women	3.79	3.7
ALL	3.77	3.7
First Profes	sional	
Men	3.24	3.3
Women	3.39	3.3
ALL	3.34	3.3
Doctorate		
Men	3.75	3.7
Women	3.82	3.8
ALL	3.78	3.7
All Graduat		
Men	3.29	3.3
Women ALL	3.37 3.33	3.3 3.3

Graduation Summary 2016-17 • 10

33 <mark>186</mark> 33 186

First Professional



Note: The number of First Professional degrees awarded between 1994–95 and 1995–96 is for Doctor of Veterinary Medicine only. From 1996–97 to present, the First Professional degrees include both the DVM and Doctor of Pharmacy degrees.

Highlights

The number of degrees awarded during the 2016-17 academic year was 6,807. In all, OSU has awarded 244,426 degrees through 148 annual commencements.

Oregon State

UNIVERSITY

 Compared to 2015-16, the total number of degrees awarded increased by 6.6%. The number of Bachelor degrees increased by 6.5%; First Professional degrees decreased by -15.9%; Masters degrees increased by 5.2%; and Doctoral degrees increased by 30.0%.

6 students received three degrees; and 267 students received two degrees.

The College of Engineering awarded the largest number of degrees (1762) when compared to the other academic units.

The average age for Bachelor, Master, M.A.I.S, First Professional, and Doctorate degree recipients was 25.9, 29.4, 31.9, 28.5, and 34.0, respectively.

The College of Engineering had the largest percentage of U.S. minority graduates: 23.6%.

The number of U.S. minority graduates was 1360 or 21% of all graduates in 2016-17. More U.S. minority women (705) than men (655) earned degrees in 2016-17 at OSU.

■ 62.5% of the graduates were Oregon residents; 37.5% of the graduates were non-residents.

The grade point average (GPA) for students receiving Bachelor, Master, M.A.I.S, First Professional, and Doctorate degrees was 3.27, 3.70, 3.72, 3.36, and 3.78, respectively.

Top Five Majors by Degree Type:

Bachelor's

Computer Science Human Development and Family Sciences Exercise and Sport Science* Public Health Psychology	495 349 270 211 194
Master's	
Business Administration	104
Computer Science	81
Electrical and Computer Engineering	58
Civil Engineering	48
Mechanical Engineering	48
Doctorate	
Chemistry	18
Computer Science	18
Electrical and Computer Engineering	17
Counseling	13
Civil Engineering	10
Public Health	10



148th Commencement

Office of Institutional Research • 500 Kerr Administration Building • 541-737-9600